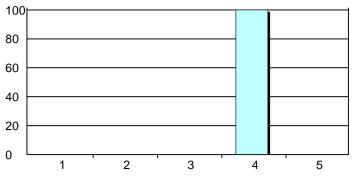
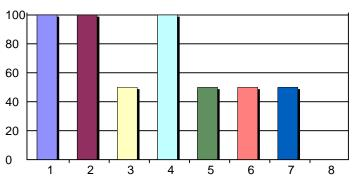
Creation Date: 2/4/2020 Time Interval: 9/21/2019 to 1/28/2020 Total Respondents: 11

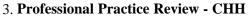
1. Pediatric Residents Conference

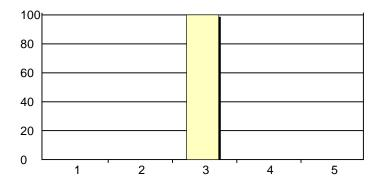


 Very Dissatisfied Dissatisfied Neutral Satisfied Very Satisfied Total Responses: 	0 0 2 0 2	0% 0% 100% 0%
lotal Responses:	2	

2. Indicate expected outcomes achieved by this event: (Indicate all that applies)







an that applies)		
1. Reveals areas in which interventions could im	2	100%
2. Identifies variations of care	2	100%
3. Provides evidence about interventions that wo	1	50%
4. Compares the effectiveness of various treatme	2	100%
5. Improves the patient experience of care	1	50%
6. Improves the health of populations	1	50%
7. Reduces the per capita cost of healthcare for t	1	50%
8. Reduces clinican and staff burnout	0	0%
Total Responses:	2	

1. Very Dissatisfied	0	0%
2. Dissatisfied	0	0%
3. Neutral	1	100%
4. Satisfied	0	0%
5. Very Satisfied	0	0%
Total Responses:	1	

100%

100%

100%

100%

100%

0%

0%

0%

0%

0%

0%

0%

0%

0%

0%

0%

0%

0%

0%

50%

50%

0%

100%

0%

0%

1

0

1

0

1

1

1

0

1

0

0

1

0

0

1

0

0

0

0

0

1 100%

0

0

1

0

0

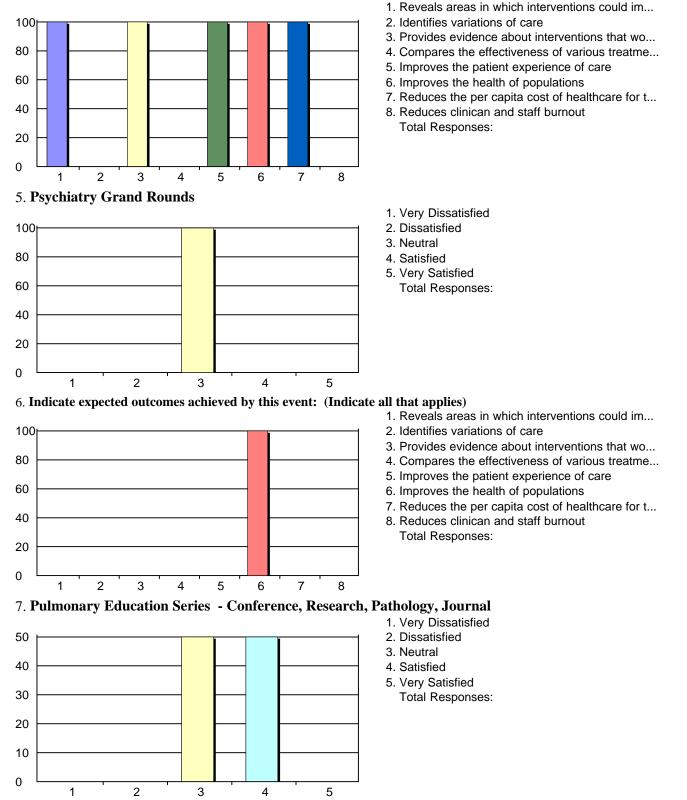
1

1

0

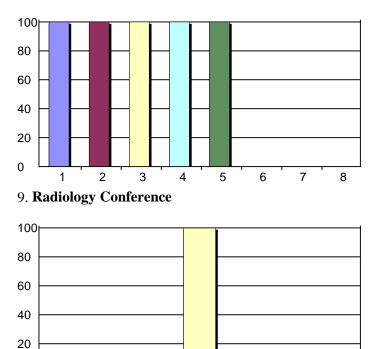
2

4. Indicate expected outcomes achieved by this event: (Indicate all that applies)



Page 2

8. Indicate expected outcomes achieved by this event: (Indicate all that applies)



an that applies)		
1. Reveals areas in which interventions could im	1	100%
2. Identifies variations of care	1	100%
3. Provides evidence about interventions that wo	1	100%
4. Compares the effectiveness of various treatme	1	100%
5. Improves the patient experience of care	1	100%
6. Improves the health of populations	0	0%
7. Reduces the per capita cost of healthcare for t	0	0%
8. Reduces clinican and staff burnout	0	0%
Total Responses:	1	

1. Very Dissatisfied	0	0%
2. Dissatisfied	0	0%
3. Neutral	1	100%
4. Satisfied	0	0%
5. Very Satisfied	0	0%
Total Responses:	1	

10. Indicate expected outcomes achieved by this event: (Indicate all that applies) There are no responses to this question.

5

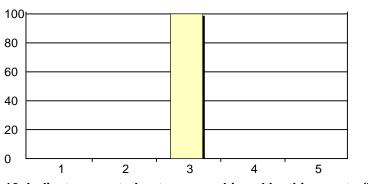
4

11. Spine/Neuroscience Conference

2

0

1

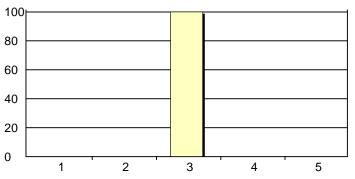


3

1. Very Dissatisfied	0	0%
2. Dissatisfied	0	0%
3. Neutral	1	100%
4. Satisfied	0	0%
5. Very Satisfied	0	0%
Total Responses:	1	

12. Indicate expected outcomes achieved by this event: (Indicate all that applies) There are no responses to this question.

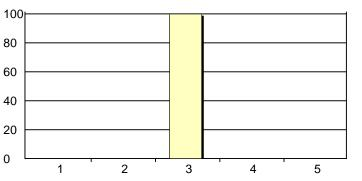
13. Surgical Grand Rounds



1. Very Dissatisfied	0	0%
2. Dissatisfied	0	0%
3. Neutral	1	100%
4. Satisfied	0	0%
5. Very Satisfied	0	0%
Total Responses:	1	

14. Indicate expected outcomes achieved by this event: (Indicate all that applies) There are no responses to this question.

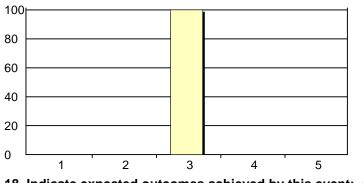
15. Surgical Education Conferences-GI, Journal, Perioperative, Trauma



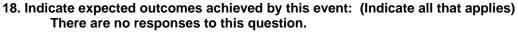
uve, i rauma		
1. Very Dissatisfied	0	0%
2. Dissatisfied	0	0%
3. Neutral	1	100%
4. Satisfied	0	0%
5. Very Satisfied	0	0%
Total Responses:	1	

16. Indicate expected outcomes achieved by this event: (Indicate all that applies) There are no responses to this question.

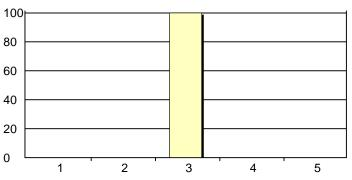
17. Surgical M&M



1. Very Dissatisfied	0	0%
2. Dissatisfied	0	0%
3. Neutral	1	100%
4. Satisfied	0	0%
5. Very Satisfied	0	0%
Total Responses:	1	



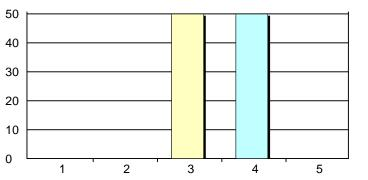
19. Surgical Rounds VAMC



1. Very Dissatisfied	0	0%
2. Dissatisfied	0	0%
3. Neutral	1	100%
4. Satisfied	0	0%
5. Very Satisfied	0	0%
Total Responses:	1	

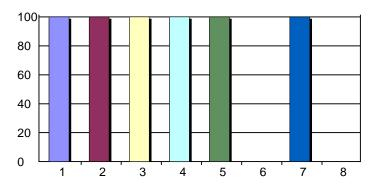
20. Indicate expected outcomes achieved by this event: (Indicate all that applies) There are no responses to this question.

21. Tumor Conference CHH



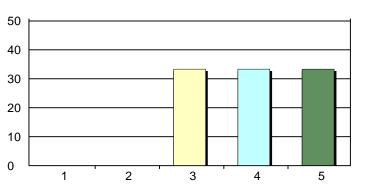
1. Very Dissatisfied	0	0%
2. Dissatisfied	0	0%
3. Neutral	1	50%
4. Satisfied	1	50%
5. Very Satisfied	0	0%
Total Responses:	2	

22. Indicate expected outcomes achieved by this events	(Indicate all that applies)
--	-----------------------------



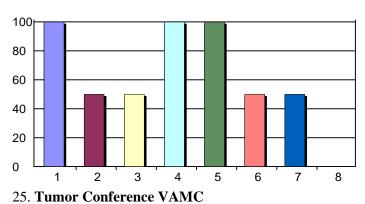
c un thut upphes)		
1. Reveals areas in which interventions could im	1	100%
2. Identifies variations of care	1	100%
3. Provides evidence about interventions that wo	1	100%
4. Compares the effectiveness of various treatme	1	100%
5. Improves the patient experience of care	1	100%
Improves the health of populations	0	0%
7. Reduces the per capita cost of healthcare for t	1	100%
8. Reduces clinican and staff burnout	0	0%
Total Responses:	1	

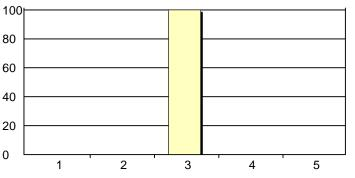
23. Tumor Conference SMMC



1. Very Dissatisfied	0	0%
2. Dissatisfied	0	0%
3. Neutral	1	33%
4. Satisfied	1	33%
5. Very Satisfied	1	33%
Total Responses:	3	

24. Indicate expected outcomes achieved by this event: (Indicate all that applies)



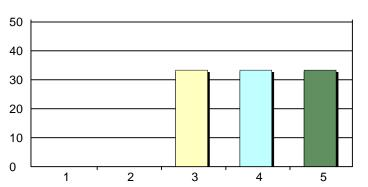


1. Reveals areas in which interventions could im	2	100%
2. Identifies variations of care	1	50%
3. Provides evidence about interventions that wo	1	50%
4. Compares the effectiveness of various treatme	2	100%
5. Improves the patient experience of care	2	100%
Improves the health of populations	1	50%
7. Reduces the per capita cost of healthcare for t	1	50%
8. Reduces clinican and staff burnout	0	0%
Total Responses:	2	

1. Very Dissatisfied	0	0%
2. Dissatisfied	0	0%
3. Neutral	1	100%
4. Satisfied	0	0%
5. Very Satisfied	0	0%
Total Responses:	1	

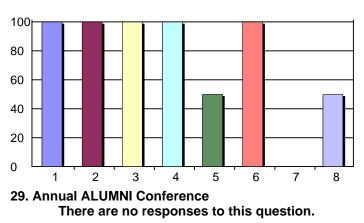
26. Indicate expected outcomes achieved by this event: (Indicate all that applies) There are no responses to this question.

27. Annual RESEARCH Conference



1. Very Dissatisfied	0	0%
2. Dissatisfied	0	0%
3. Neutral	1	33%
4. Satisfied	1	33%
5. Very Satisfied	1	33%
Total Responses:	3	

28. Indicate expected outcomes achieved by this event: (Indicate all that applies)



1. Reveals areas in which interventions could im	2	100%
2. Identifies variations of care	2	100%
3. Provides evidence about interventions that wo	2	100%
4. Compares the effectiveness of various treatme	2	100%
5. Improves the patient experience of care	1	50%
6. Improves the health of populations	2	100%
7. Reduces the per capita cost of healthcare for t	0	0%
8. Reduces clinican and staff burnout	1	50%
Total Responses:	2	

30. Indicate expected outcomes achieved by this event: (Indicate all that applies) There are no responses to this question.